

STATE OF THE INDUSTRY 2017 wine sales trends & a deep dive into the Oregon Wine Consumer

Christian Miller Proprietor, Full Glass Research



WINE MARKET CONSUMER RESEARCH

Sources of Information:

Wine Opinions



66 Wine Opinions ??

FULL GLASS RESEARCH





BIN, Gomberg-Fredrikson, BW166

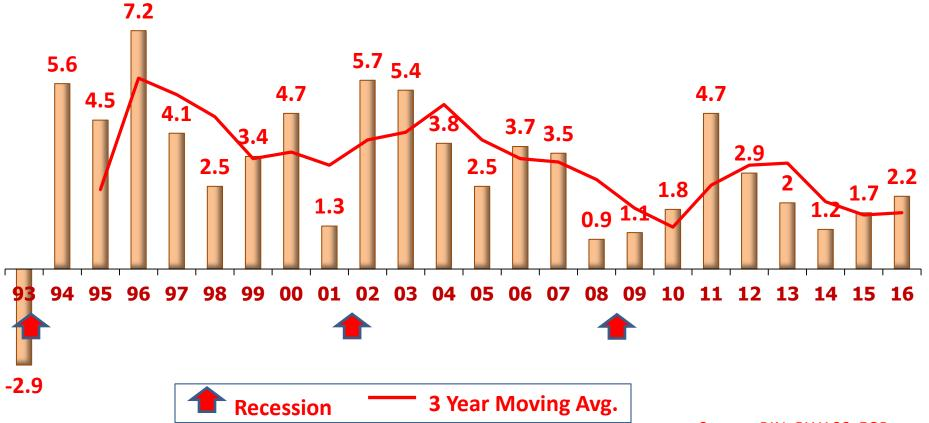
Wines Vines Analytics / ShipCompliant model

SOURCE (Southern Oregon University Research Center)

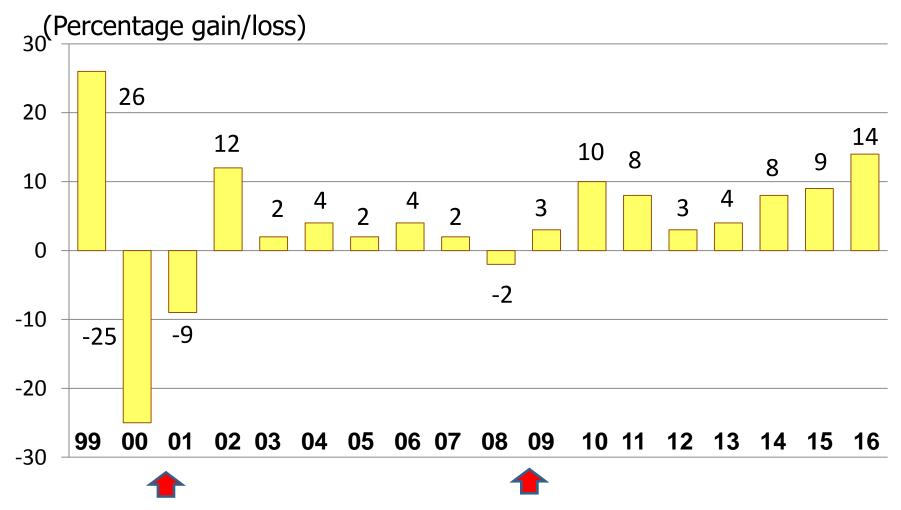


% Change in U.S. Table Wine Shipments 1993-2016

(Percentage gain/loss in volume)



Percentage Change in U.S. Sparkling Wine Sales 1999-2016



OREGON

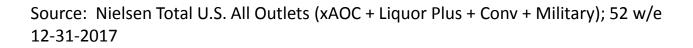
SVMP

OSIIII



NIELSEN SCANNED RETAIL: OREGON OUTGROWING THE MARKET

Sales Share		Origin	Value %	Volume %	Avg Price/
Value	Volume	Origin	Change	Change	750 ml
100%	100%	Total Table Wine	+3.6%	+0.7%	\$7.98
73.7	75.2	Domestic	+4.6	+2.3	\$6.87
66.6	70.0	California	+4.6	+2.2	\$6.68
4.4	3.1	Washington	+4.4	+3.1	\$9.78
1.0	0.4	Oregon	+14.3	+13.5	\$16.05
26.3	24.8	Imported	+2.5	-0.2%	\$7.44



NIELSEN SCANNED RETAIL: SALES BY PRICE SEGMENT

Sales Share		Price Segment (Eq 750 ml)	Value % Change	Volume % Change	Average Price	
Value	Volume		onunge		/750 ml	
100%	100%	Total Table Wine	+3.6%	+0.7	\$7.98	
6.3	15.4	<\$3.99	-2.7	-2.9	\$3.25	
29.2	42.3	\$4-\$7.99	-3.6	-3.3	\$5.51	
27.3	23.2	\$8-\$10.99	+3.2	+2.9	\$9.37	
19.2	12.3	\$11-\$14.99	+10.6	+10.7	\$12.49	
8.8	4.1	\$15-\$19.99	+11.5	+12.2	\$16.91	
4.2	1.6	\$20-\$24.99	+11.3	+12.1	\$21.41	
5.0	1.1	\$25+	+10.7	+14.3	\$37.82	

PORT LAND

Source: Nielsen Total U.S. All Outlets (xAOC + Liquor Plus + Conv + Military); 52 w/e 12-31-2017

NIELSEN SCANNED RETAIL: SALES BY VARIETY

Sales	s Share	Varietal	Value %	Volume %	Avg Price/ 750 ML
Value	Volume	Vanetai	Change	Change	750 ML
18.5	19.0	Chardonnay	+2.4	+0.9	\$6.81
16.9	14.0	Cab Sauv	+6.5	+4.2	\$8.47
9.0	9.5	P. Grigio/Gris	+4.3	+4.5	\$6.62
12.3	9.9	Red Blends ex 4/5 L	+9.7	+7.6	\$8.72
6.0	7.3	Merlot	-4.3	-4.9	\$5.79
7.3	5.0	P. Noir	+8.1	+5.7	\$10.16
6.0	4.6	Sauv Blanc	+11.6	+9.4	\$9.17
1.4	1.0	Rose'	+45%	+28%	\$9.13
1.9	1.8	Riesling	-1.9	-2.1	\$7.60
1.7	1.8	Wht Blends ex 4/5 L	-3.1	-4.2	\$6.89
1.0	1.0	Syrah/Shiraz	-11.5	-12.2	\$6.72

Source: Nielsen Total U.S. All Outlets (xAOC + Liquor Plus + Conv + Military); 52 w/e 12-31-2017



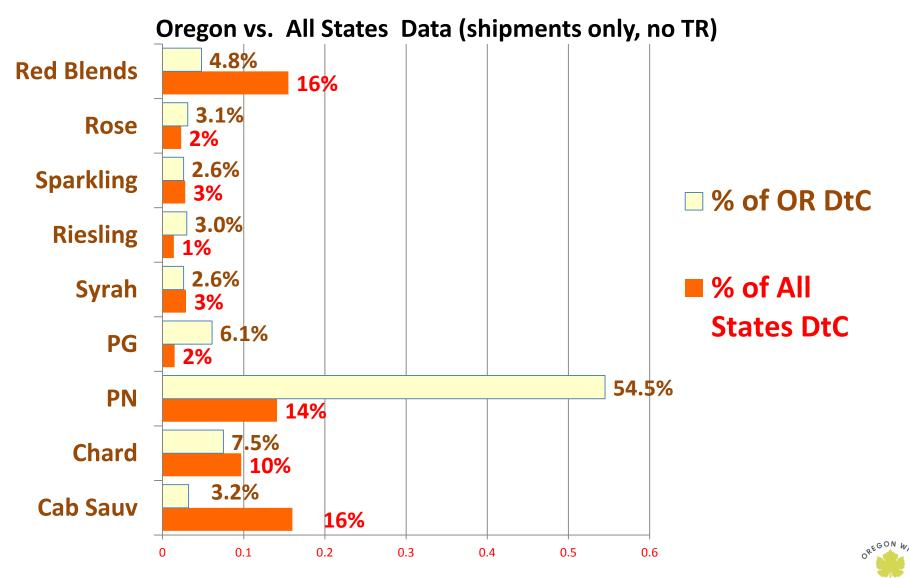
OR Winery Sales by Channel - 9L cases (k) ESTIMATES 2016 1.793? Other States Oregon DtC (all) 511 571 574 **603**? -399-853?

2005 2006 2007 2008 2009 2010 2011 2012 2013 2014 2015



Source: OASS, Southern Oregon University Winery Report

DtC: Share of Volume by Variety 2016

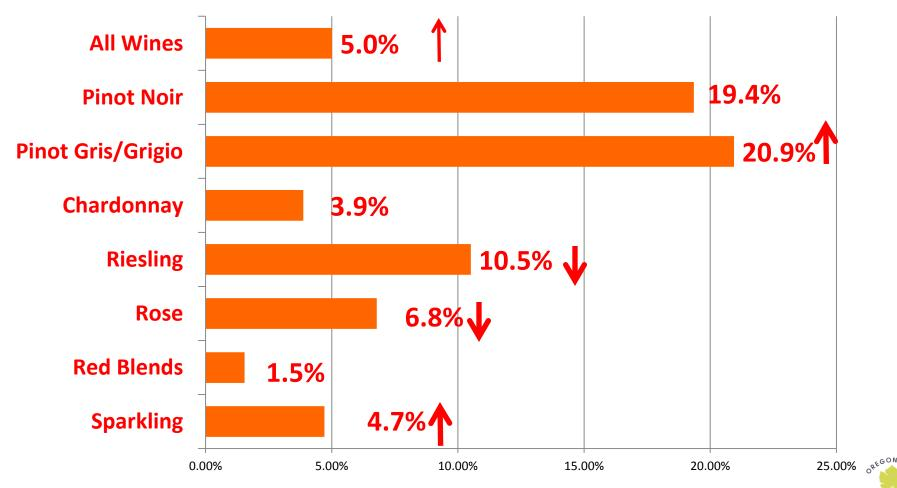


SYMPOSI

Source: Wines Vines Analytics / ShipCompliant model 2014

DtC: OR Share of Winery to Consumer Shipments by Variety 2016

OR Share of All Mail/Club/Website Volume



Source: Wines Vines Analytics / ShipCompliant model 2014





Oregon Wine Board Consumer Study

Wine Opinions ?

December 2016



BACKGROUND

OBJECTIVES

- (1) More detailed look at Oregon wine consumers and potential wine consumers: who they are, what they drink and why, how they learn about and adopt new wines
- (2) Identify what clicked for Oregon's fans and what barriers exist for turning other wine drinkers into Oregon fans

METHODOLOGY

Qualitative - two discussion groups with:

- 1) frequent Oregon wine drinkers who are knowledgeable and consider Oregon wines among their favorites
- 2) wine consumers who regularly drink wines in Oregon's price and varietal segments, but infrequently or rarely drink Oregon wines

Quantitative: survey of Wine Opinions national consumer panel

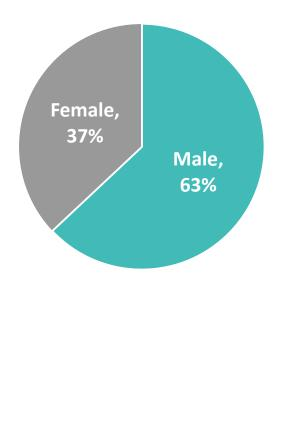
- Representative of high frequency, high involvement wine drinkers, fielded November 2016
- Analysis and report focused on Oregon's target market: high frequency, high end consumers (HFHEs). 532 out of 1153 completed surveys. Overall sample margin of error at 90% ranges ±2.1% - ± 3.6%

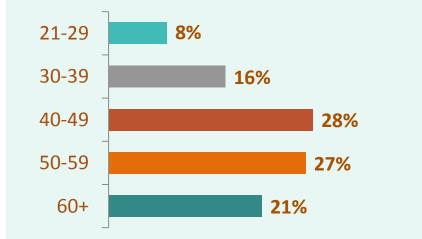


(Wine Opinions))

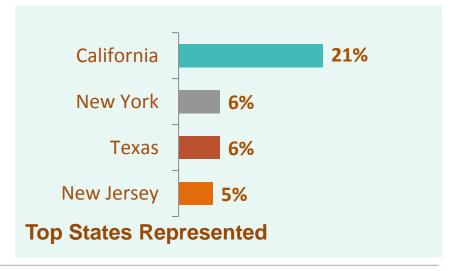
CONSUMER RESPONDENT PROFILE

Consumer Respondents by Gender





Consumer Respondents by Age Range





Wine Opinions ??

Segmentation by Oregon Wine Familiarity

Q11: "Thinking about wines from Oregon, or any wine regions within Oregon; which of the following statements most closely describes you? Please choose the ONE statement that best describes your experience with Oregon wines."

Q11 Answer	Segment Name	% of Total
I have tried few or no Oregon wines and don't know much about them	Unfamiliar	15%
I have tried some Oregon wines and don't have much interest in trying them again	Disinterested	4%
I have tried and liked some Oregon wines but don't buy or drink them often	Somewhat Familiar	37%
I buy and drink Oregon wines regularly, although I am not an expert on them	Users	27%
Oregon wines are among my favorites, I am very familiar with many wineries and varieties from there	Fans	17%



UNFAMILIARS: Reasons They Don't Drink Oregon

I am not familiar with many Oregon wineries, so I am not sure which to select	60%
I don't see many Oregon wines where I shop for wine	53%
I would buy them more often if I knew which ones fit my taste preference	44%
Wines from Oregon are rarely or never on display or recommended where I shop	43%
I prefer to stick with wines I already know	16%
Oregon doesn't make the varieties of wine I like best	10%
I have not been impressed by the Oregon wines I have tried	7%
I seldom see good reviews or high critics' scores on wines from Oregon	6%
I am reluctant to try new wines from Oregon because they are expensive	4%

© 2016 Wine Opinions. All Rights Reserved.



WHO ARE THE UNFAMILIARS?

- They are slightly less upscale wine buyers, lower in age and more likely to be female
- They purchase nearly all varieties less frequently than other segments, except for Cabernet Sauvignon and Chardonnay.
- Are less concerned with food and wine pairing and details of the wine's flavors, and significantly more interested in the wine being smooth and drinkable. For wines above \$20, they are more concerned with good reviews and high scores, and less interested in regionality, small producers or complex flavor.
- Very familiar with Napa Valley or Sonoma County, and somewhat familiar with Washington wines.

NEEDS: more chances to try Oregon wine; more visibility in stores; more opportunities with Cab, Chard, PG; more reinforcement with 3rd party reccs; easy drinking wines.



((Wine Opinions))

Somewhat Familiar: Reasons They Don't Drink/Buy Oregon Wine More Often

Don't see many Oregon wines where I shop	50%
I am not familiar with many Oregon wines, so I am not sure which to select	33%
Wines from Oregon are rarely or never on display or recommended where I shop	34%
I prefer bigger, bolder wines than the kinds made in Oregon	23%
Oregon doesn't make varieties of wine I like best	16%
I am reluctant to try new wines from Oregon because they are expensive	12%
I prefer to stick with wines I already know	9%
I have not been impressed by the Oregon wines I have tried	9%
I seldom see good reviews or high critics scores on wines from Oregon	5%



(Wine Opinions))

WHO ARE THE SOMEWHAT FAMILIARS?

- They are typical HFHE consumers BUT much less familiar with Oregon wines and Oregon wine regions. Significantly more likely to have tried Oregon wines out of curiosity, or because they were served by the host; rather than any kind of promotional or educational setting.
- They DO like to experiment and try new wines. They DON'T encounter Oregon wines much.

"I'm always trying new wines." "Two weeks ago I was looking for a new experience and interested in trying wines from wine regions not as popular. Bought two bottles from a winery in Pennsylvania."

"Oregon wines are hardly visible at all...In a shop in California, they are typically part of a 'Northwest grouping." "The stores I go to have a few Oregon wines but not a lot. Even web sites have a limited selection that I can see." "I suppose the biggest reason that I don't choose to drink or try Oregon wines is their lack of availability... I would try them if offered by the glass"

NEEDS: opportunities to try Oregon wine in an informative setting; reminders of Oregon Quality via recommendations and press; <u>visibility</u> <u>& distribution</u>.

© 2016 Wine Opinions. All Rights Reserved.



CORE OREGON CONSUMERS (Users & Fans) What Makes Oregon Wine Different – Open-ended

Pinot Noir/great Pinot Noir	23%	
Terroir/distinct terroir/product of terroir/distinct regional flavor	19%	
Distinct flavor profile/taste	4%	
More old world style/Burgundy style/bridge between old and new world/similar regional characteristics to Burgundy	11%	
Earthy/earthier style/flavor	6%	
Cooler climate	6%	
Lighter style/wines	8%	
Greater acidity/more acidity/unique acidity characteristics	4%	
Balanced/not overpowering/great balance		
Complex/more complex	6%	
Very food friendly wines		
Pinot Gris/great Pinot Gris	4%	



WHO ARE CORE OREGON WINE CONSUMERS?

The true Oregon Fan is:

- ✤ A very high end wine consumer, more likely to be male
- classic connoisseur values of food pairing, old world precedents, balance and acidity
- serious consumers of Pinot Noir, more interested in Chardonnay, Riesling and Tempranillo, less interested in Cabernet; see Willamette Valley quality as higher than Napa or Sonoma.
- Their first encounters with Oregon wines were much more likely to be quality, focused, intensive occasions: visiting a winery, attending an educational tasting, etc.

Oregon "Users" (drink regularly but "not expert"):

- Iess high end, less male, more like typical HFHE consumer
- Iess familiar with Oregon wines, less of an "old world" influence.
- Their main interaction with Oregon is via Pinot Noir and Willamette Valley. They see Willamette Valley as equivalent in quality to Napa and Sonoma, but rate Oregon in general significantly lower.



FANS: WHEN IT CLICKED WITH OREGON

"A small local boutique (sadly, not there anymore) did a small group tasting of Pinot Noir from several regions."

"Not the first time I had an Oregon wine, but first recollection was trying at wineries in the Willamette. Adelsheim was our first winery. I know I had their basic Pinot Noir before. But it was great tasting a range from one winery, single vineyard, etc."

"I first tried an Oregon Pinot Noir about 2 years ago. My wife went to a new local wine bar that had an Oregon Pinot Noir on a tap system. We were both apprehensive on trying a draft wine but all in all it was very good. The wine had a nice great notes of black cherries and even some faint notes of clove and vanilla."



(Give Opinions))

Importance of Attributes when Choosing a Wine for a Meal (Scale 1 Not Very Important...7 Extremely Important)

	% RATING 7 EXTREMELY IMPORTANT	MEAN RATING
I know my guests/dining companions will like it	30%	5.7
Balancing the weight of the wine and the food	28%	5.5
Matching the wine and occasion	27%	5.4
Matching specific wine and food flavors	22%	5.3
The wine is smooth and easy drinking on its own	22%	5.2
Versatile and goes with many foods	12%	4.9
The wine has a good, crisp acidity	9%	4.6
I am already familiar with this type of wine	12%	4.6
The wine comes from a region with a great reputation	12%	4.5



CONSUMERS ON MATCHING FOOD & WINE

"It's about pairing with the foods we will be having. Not just style or varietal, but also the quality level. Pizza or meatloaf does not need the same kind of wine as steak or veal."

"My wife and I have a small selection of wines in our wine fridge that we hold for those really special dinners."

"For the most part I no longer match reds and whites with the meal, but base it on the people attending and their likes."

"If it's a weekend meal or if BFFs are coming over, I'll 'go deep into the vault' for something special."

"The wine has to complement the meal and not overpower it."

"what makes a wine food friendly is very easy: it's whatever wine you like! "





cmiller@wineopinions.com www.wineopinions.com cmm@fullglassresearch.com www.fullglassresearch.com

QUESTIONS?

